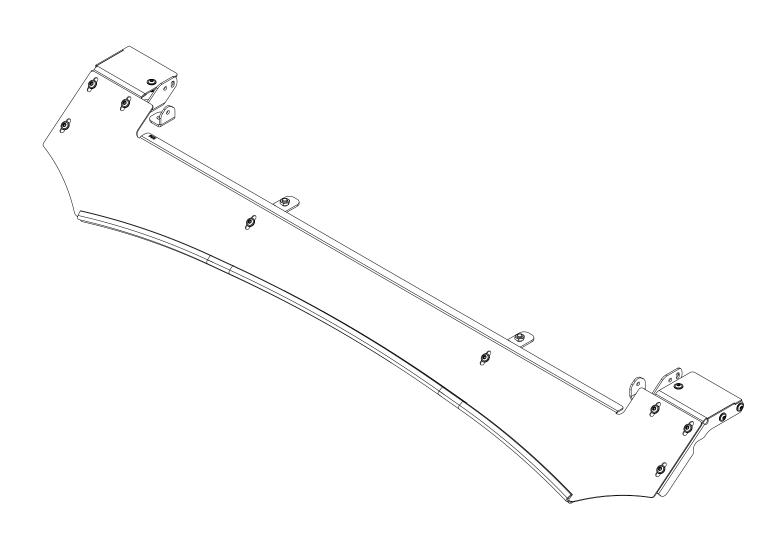
FRONT RUNNER TOYOTA TUNDRA CREW CAB (2022-CURRENT) SLIMSPORT RACK 40" LIGHT BAR WIND FAIRING

RRAC264

ENG



READ ME!

Thank you for purchasing a Front Runner Toyota Tundra Crew Cab (2022-Current) Slimsport Rack 40" Light Bar Wind Fairing

Before you start, take a moment to familiarize yourself with the Fitting Instructions and the included components.

Refer to Page 2 for a list of all the components, quantities and tools required.

IMPORTANT WARNING! 🔔

IT IS CRITICAL THAT ALL FRONT RUNNER PRODUCTS BE PROPERLY AND SECURELY ASSEMBLED AND ATTACHED TO YOUR VEHICLE. IMPROPER ATTACHMENT COULD RESULT IN AN AUTOMOBILE ACCIDENT, AND COULD CAUSE SERIOUS BODILY INJURY OR DEATH. YOU ARE RESPONSIBLE FOR ASSEMBLING AND SECURING ALL FRONT RUNNER PRODUCTS TO YOUR VEHICLE, CHECKING THE ATTACHMENTS PRIOR TO USE, AND PERIODICALLY INSPECTING THE PRODUCTS FOR ADJUSTMENT, WEAR AND DAMAGE. THEREFORE, YOU MUST READ AND UNDERSTAND ALL OF THE INSTRUCTIONS AND PRECAUTIONS SUPPLIED WITH YOUR FRONT RUNNER PRODUCT PRIOR TO INSTALLATION OR USE. IF YOU DO NOT UNDERSTAND ALL OF THE INSTRUCTIONS AND CAUTIONS, OR IF YOU HAVE NO MECHANICAL EXPERIENCE AND ARE NOT THOROUGHLY FAMILIAR WITH THE INSTALLATION PROCEDURES, YOU SHOULD HAVE THE PRODUCT INSTALLED BY A PROFESSIONAL INSTALLER OR OTHER QUALIFIED PERSONNEL.

NOTE: Front Runner will not be responsible for any damage caused by the failure to install the product according to these instructions. Please call us if you have any questions about the installation of this product.



1

CHECK ONLINE FOR THE LATEST FITMENT GUIDE

GET ORGANIZED

IN THE BOX

| 1 | 1 X | Wind Fairing |
|----|------|-----------------------------------|
| 2 | 1 X | Wind Fairing Mounting Bracket LH |
| 3 | 1 X | Wind Fairing Mounting Bracket RH |
| 4 | 2 X | Center Support Bracket |
| 5 | 1 X | Stiffener Bracket LH |
| 6 | 1 X | Stiffener Bracket RH |
| 7 | 1 X | Light Bar Bracket High Profile LH |
| 8 | 2 X | Light Bar Bracket Low Profile |
| 9 | 1 X | Light Bar Bracket High Profile RH |
| 10 | 4 X | M8 x 16 Hex Screw |
| 11 | 4 X | M8 Nyloc Nut |
| 12 | 14 X | M6 x 16 Button Head Flange Bolt |
| 13 | 1 X | Wind Fairing Rubber 1100mm Long |
| 14 | 2 X | M8 x 12 Button Head Screw |
| 15 | 2 X | M8 Thin Nut |

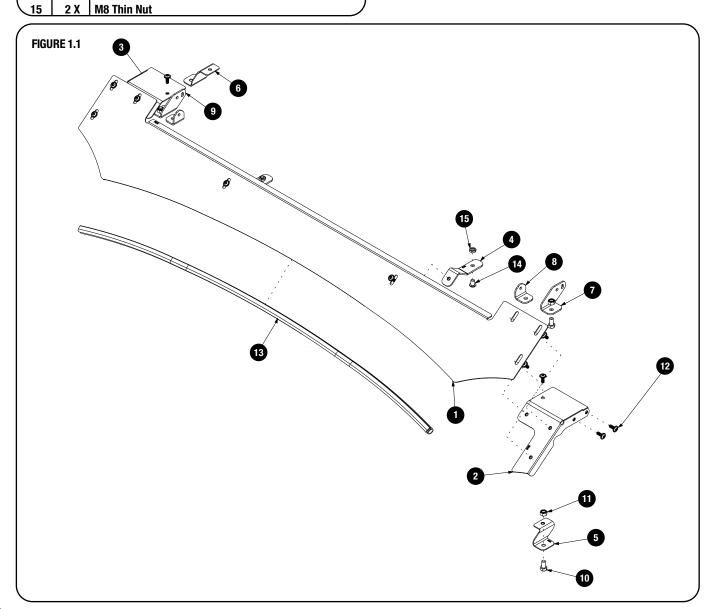
TOOLS NEEDED

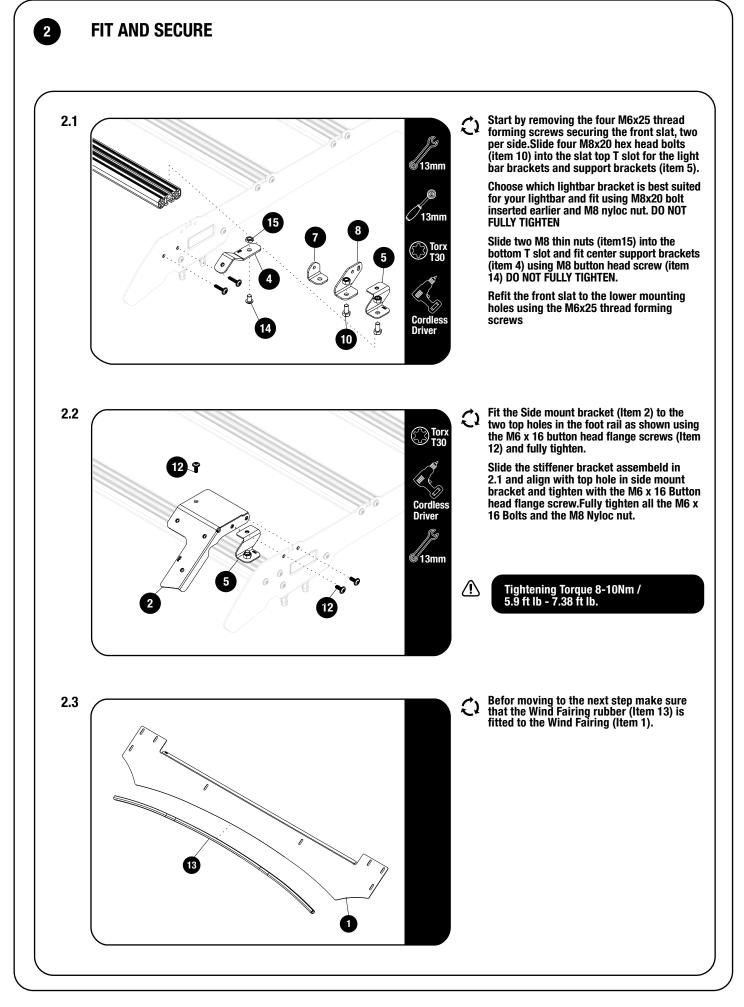
Cordless Driver

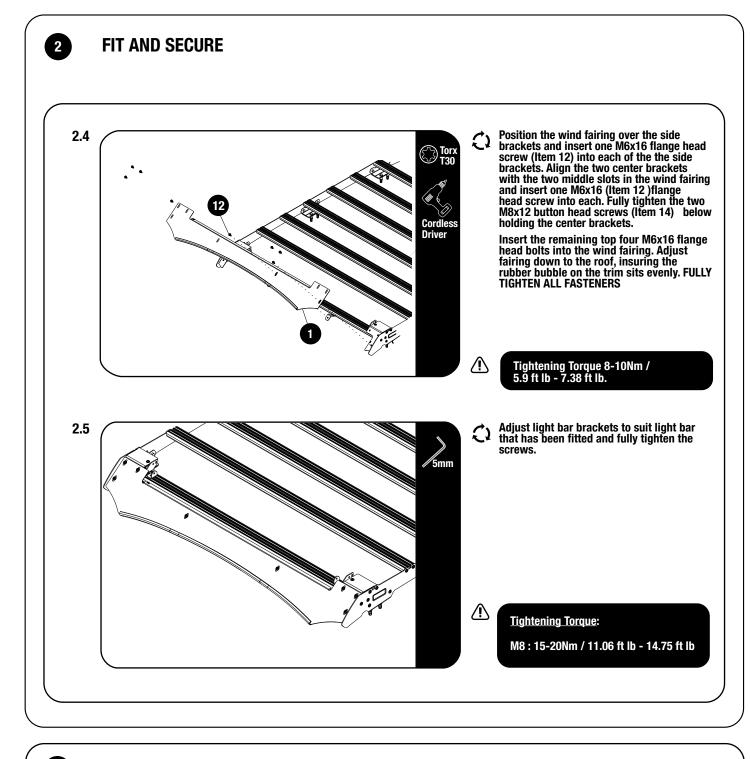
(ji)



- Torx T30







FINISH

3

4

Congratulations! You did it. Take a step back and admire your work!

INSTALL OTHER VEHICLE AND RACK ACCESSORIES

Now's the time to visit your favorite Front Runner Dealer in person or online.

Be sure to tag us. We love to see our gear in action! #FrontRunnerOutfitters #BornToRoam

Share your adventures on: 🖸 🕤 🎔 🎯